MMSD103T1

Preferred Device

High Voltage Switching Diode

Features

• Pb-Free Package is Available

MAXIMUM RATINGS

| Rating | Symbol | Value | Unit |
|----------------------------|------------------------|-------|------|
| Continuous Reverse Voltage | V _R | 250 | V |
| Peak Forward Current | ١ _F | 200 | mA |
| Peak Forward Surge Current | I _{FM(surge)} | 625 | mA |

THERMAL CHARACTERISTICS

| Characteristic | Symbol | Value | Unit |
|---|------------------|-------------|-------------|
| Forward Power Dissipation, FR-5 Board (Note 1) @ $T_A = 25^{\circ}C$ Derate above 25°C | P _F | 400 3.2 | mW mW/°C |
| Thermal Resistance, Junction-to-Case | $R_{\theta JL}$ | 174 | °C/W |
| Thermal Resistance, Junction-to-Ambient | $R_{\theta JA}$ | 492 | °C/W |
| Junction and Storage Temperature Range | $T_{J,} T_{stg}$ | -55 to +150 | °C |

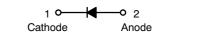
Stresses exceeding Maximum Ratings may damage the device. Maximum Ratings are stress ratings only. Functional operation above the Recommended Operating Conditions is not implied. Extended exposure to stresses above the Recommended Operating Conditions may affect device reliability.

1. FR-5 = $1.0 \times 0.75 \times 0.062$ in.



ON Semiconductor®

http://onsemi.com





SOD-123 CASE 425 STYLE 1

MARKING DIAGRAM



JS = Device Code M = Date Code • = Pb-Free Package

(Note: Microdot may be in either location)

ORDERING INFORMATION

| Device | Package | Shipping [†] |
|------------|----------------------|-----------------------|
| MMSD103T1 | SOD-123 | 3000 / Tape & Reel |
| MMSD103T1G | SOD-123 (Pb-Free) | 3000 / Tape & Reel |

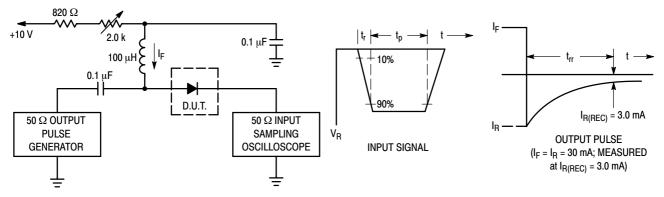
+ For information on tape and reel specifications, including part orientation and tape sizes, please refer to our Tape and Reel Packaging Specifications Brochure, BRD8011/D.

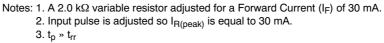
Preferred devices are recommended choices for future use and best overall value.

MMSD103T1

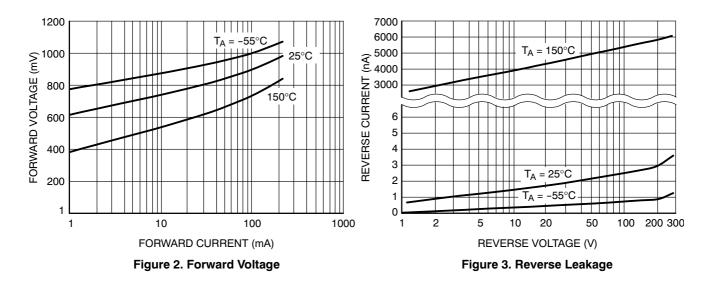
ELECTRICAL CHARACTERISTICS ($T_A = 25^{\circ}C$ unless otherwise noted)

| Characteristic | S | ymbol | Min | Max | Unit |
|---|---|-------------------|--------|--------------|------|
| OFF CHARACTERISTICS | · | | | | |
| Reverse Voltage Leakage Current $(V_R = 200 V)$ $(V_R = 200 V, T_J = 150^{\circ}C)$ | | I _R | | 1.0 100 | μA |
| Reverse Breakdown Voltage $(I_{BR} = 100 \ \mu A)$ | | V _(BR) | 250 | - | V |
| Forward Voltage $(I_F = 100 \text{ mA})$ $(I_F = 200 \text{ mA})$ | | V _F | - - | 1000 1250 | mV |
| Diode Capacitance $(V_R = 0, f = 1.0 \text{ MHz})$ | | C _D | - | 5.0 | pF |
| Reverse Recovery Time (I _F = I _R = 30 mA, R _L = 100 Ω) | | t _{rr} | - | 50 | ns |





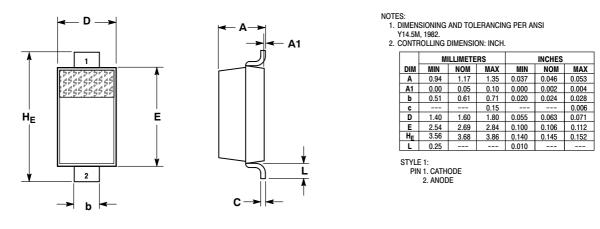




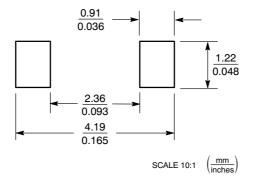
MMSD103T1

PACKAGE DIMENSIONS

SOD-123 CASE 425-04 ISSUE E



SOLDERING FOOTPRINT*



*For additional information on our Pb-Free strategy and soldering details, please download the ON Semiconductor Soldering and Mounting Techniques Reference Manual, SOLDERRM/D.

ON Semiconductor and are registered trademarks of Semiconductor Components Industries, LLC (SCILLC). SCILLC reserves the right to make changes without further notice to any products herein. SCILLC makes no warranty, representation or guarantee regarding the suitability of its products for any particular purpose, nor does SCILLC assume any liability arising out of the application or use of any product or circuit, and specifically disclaims any and all liability, including without limitation special, consequential or incidental damages. "Typical" parameters which may be provided in SCILLC data sheets and/or specifications can and do vary in different applications and actual performance may vary over time. All operating parameters, including "Typicals" must be validated for each customer application by customer's technical experts. SCILLC does not convey any license under its patent rights nor the rights of others. SCILLC products are not designed, intended, or authorized for use as components in systems intended for surgical implant into the body, or other application in which the failure of the SCILLC product could create a situation where personal injury or death may occur. Should Buyer purchase or use SCILLC products for any such unintended or unauthorized application, Buyer shall indemnify and hold SCILLC and its officers, employees, subsidiaries, and distributors harmless against all claims, costs, damages, and expenses, and reasonable attorney fees arising out of, directly or indirectly, any claim of personal injury or death associated with such unintended or unauthorized use payes that SCILLC was negligent regarding the design or manufacture of the part. SCILLC is an Equal Opportunity/Affirmative Action Employer. This literature is subject to all applicable copyright laws and is not for resale in any manner.

PUBLICATION ORDERING INFORMATION

LITERATURE FULFILLMENT:

Literature Distribution Center for ON Semiconductor P.O. Box 5163, Denver, Colorado 80217 USA Phone: 303-675-2175 or 800-344-3860 Toll Free USA/Canada Fax: 303-675-2176 or 800-344-3867 Toll Free USA/Canada Email: orderlit@onsemi.com N. American Technical Support: 800-282-9855 Toll Free USA/Canada Europe, Middle East and Africa Technical Support:

Phone: 421 33 790 2910 Japan Customer Focus Center Phone: 81-3-5773-3850 ON Semiconductor Website: www.onsemi.com

Order Literature: http://www.onsemi.com/orderlit

For additional information, please contact your local Sales Representative